



For convenient, clear wiring in control cabinets. Assembly in panel-mount base housings.


The standard insert can be connected with H-BE pin inserts in housing and is suitable for use in control cabinets and investment construction.

Info

Plug connection for control cabinets









Benefits

Standard H-BE inserts for use with switch cabinets

Pluggable with H-BE male inserts in hoods

Fastening on side = "left" means that when mounting the terminal adapter on the left wall of a control cabinet, the PE connection and pin "1" are on the "top" side

Application range

Control cabinet manufacturing Plant engineering

Technical Data

Classification ETIM 5: ETIM 5.0 Class-ID: EC000438

ETIM 5.0 Class-Description: Contact insert for industrial

connectors

Classification ETIM 6: ETIM 6.0 Class-ID: EC000438

ETIM 6.0 Class-Description: Contact insert for industrial

connectors

Rated voltage (V): IEC: 500 VUL: 600 VCSA: 600 V

Rated impulse voltage: 6 kV
Rated current (A): IEC: 16 A

UL: 16 A CSA: 16 A

3

Pollution degree:

Last Update (30.12.2023)

©2023 Lapp Group - Technical changes reserved

Product Management www.lappkabel.de

You can find the current technical data in the corresponding data sheet.

PN 0456 / 02_03.16





Contacts: Copper alloy, hard silver-plated

Number of contacts: 24 + PE

Termination methods: Screw termination: 0.5 - 4.0 mm²

Stripping length (mm): 13

Cycle of mechanical operation: 200

VDE-tested: UL-tested:

UL File Number: E75770

Temperature range: -40 °C to +100 °C, short-term up to +125 °C

Note

Prices are net prices without VAT and surcharges. Sale to business customers only.

Article number	Article description	Contact type	Fastening on side	Number of operating contacts	Pieces / PU
24-pin terminal adapter					
70317100	TB-H-BE 24 BRE	female	right	1 - 24	10
70316100	TB-H-BE 24 BLI	female	left	1 - 24	10



